Help guide ► Accessing BMJ

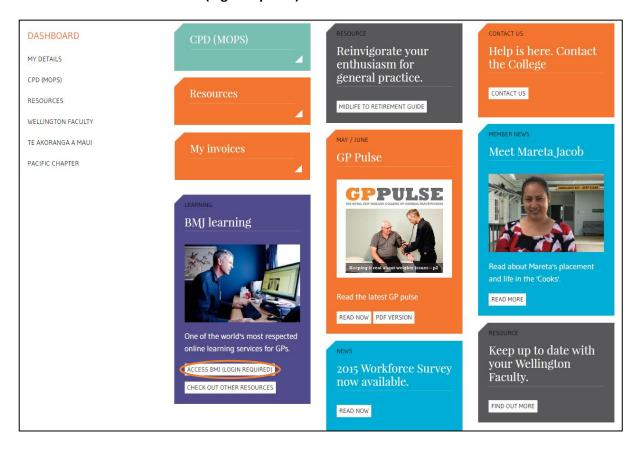
College members have free access to BMJ Learning; a world class interactive teaching platform that counts towards CPD points.

Your log-in details for BMJ remain the same.

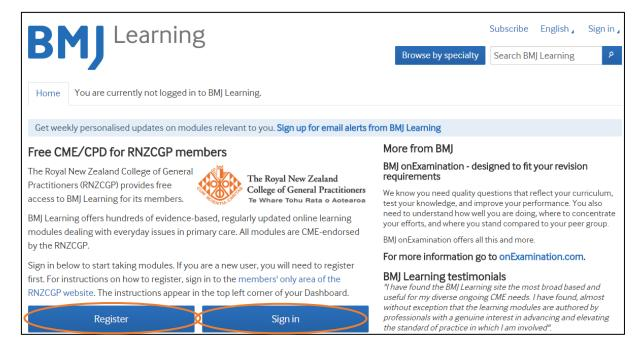
1) Go to rnzcgp.org.nz and click login in the top right corner.



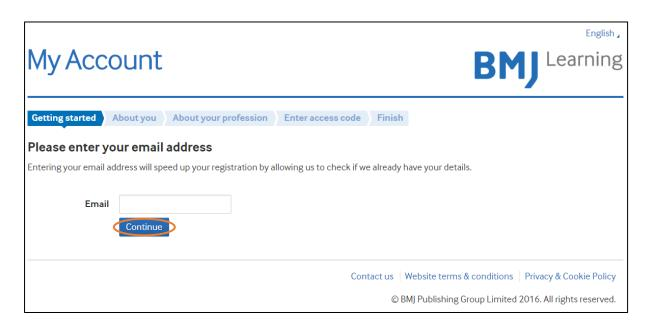
2) This BMJ tile is highlighted in **purple** when you log-in to your Dashboard alongside other useful resources. Click **access BMJ (login required)**.



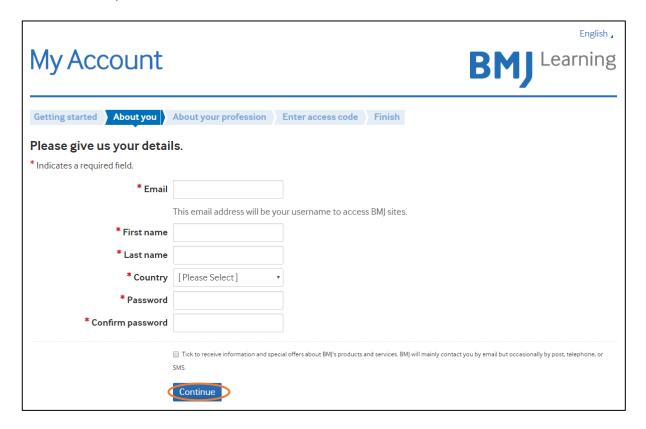
3) If you are already registered with BMJ Learning, click **Sign in to BMJ Learning** and enter your username and password. You will now have access to over 500 free learning modules. If you are new to BMJ, you will need to click **register**.



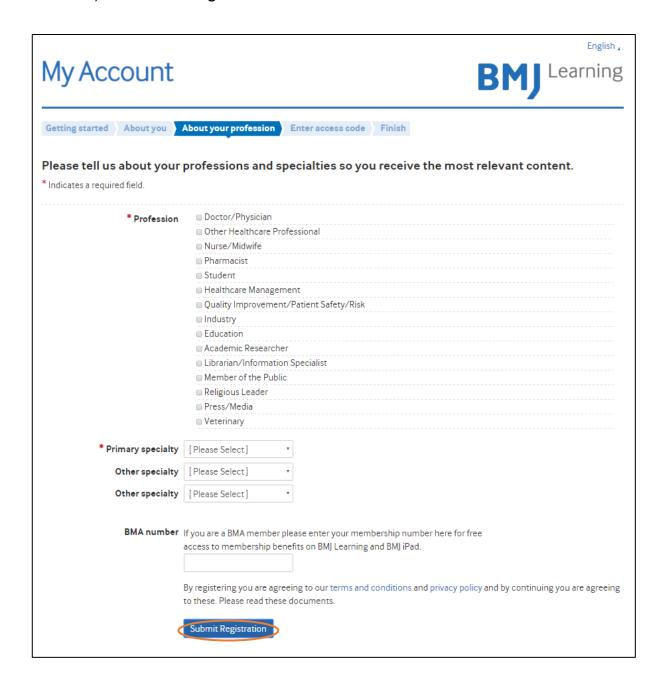
4) You will be asked to provide an email address (this will become your username). Click continue.



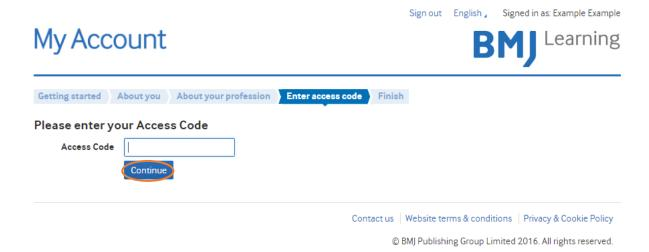
5) Next you will be asked for some personal details and a password of your choice. We recommend you use the same password that you use for the College website to make it easier for you to remember. Click **continue.**



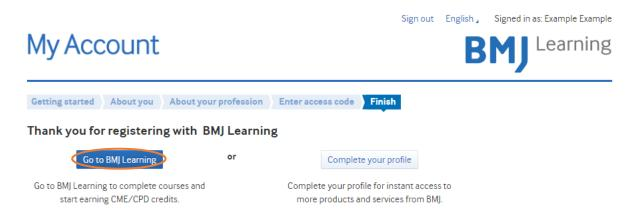
6) The following screen will ask you to indicate your area(s) of interest, your primary specialty (general practice) and then will request your BMA number (this can be left blank). Click **Submit Registration**.



7) Finally you will be asked to enter an access code, enter this number: **3944584218** and press **continue**.



You will now have access to the free learning modules.



If you need help there are links on the login page on the BMJ website. Scroll to the bottom of the page and choose one of the 'Help with BMJ Leaning' options, such as 'What if I forget my password'.

All CPD programme credits are allocated per learning hour of activity.